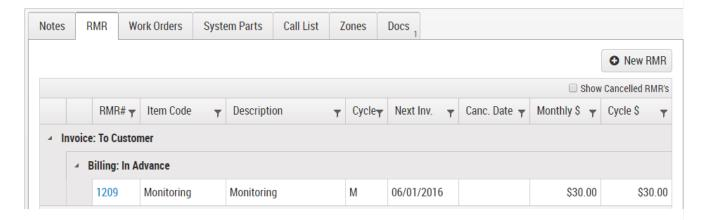
RMR Tab

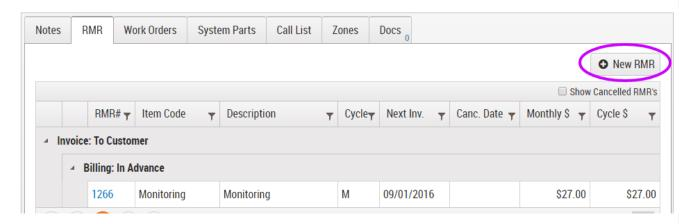
Last Modified on 11/08/2016 9:26 pm EST

You can view your system level RMR (recurring monthly revenue) items in this tab.



New RMR

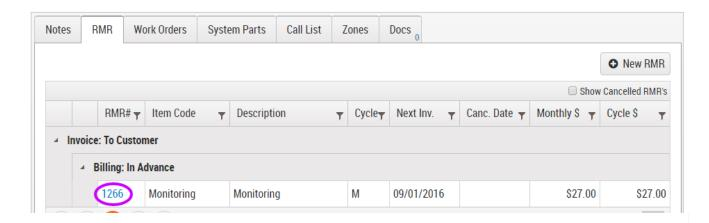
To add a new RMR to linked this system, click "New RMR" on the right side of the page.



Fill out fields and click "Save" in the upper right corner to update. The RMR Details Page will appear.

RMR Details Page

To access the RMR Details Page from the Customer Manager Page, click the blue "RMR#" hyperlink to the left of the recurring item you would like to access. This page will provide you with detailed information about the RMR.



Show Cancelled RMR

Check the "Show Cancelled RMR's" box on the right side of the page to view cancelled recurring items.

